



# **NEW THINKING. NEW POSSIBILITIES.**

Since we first started in 1967, there have been four decades of incredible progress. During this period we've established a close relationship with our customers. It's enabled us to develop cutting-edge technology in all the right areas, while staying true to our Korean origins. At the heart of our brand is the ability to think differently and always question convention. It's this relentless commitment to innovation that's seen us arrive at where we are today. We currently sell technologically-advanced, high-quality vehicles to people in more than 190 countries, and employ over 75,000 staff. That's why we're the world's fastest growing car manufacturer.









# Lots of room in the back KEEPS THE ix35 OUT IN FRONT

Whether it's friends or family you're carrying, the ix35 is generously equipped to keep you and your passengers comfortable. You'll find plenty of space and legroom to stretch out in and air conditioning will keep everyone nice and cool.

Beyond the standard model, you'll get even more control of your environment thanks to heated front and rear seats and climate control. On the Premium Panorama model, the panorama sunroof will let plenty of light into the cabin, creating an

even more spacious atmosphere. Whatever you need to carry, the ix35 can handle it. Muddy mountain bikes? No problem. School run? Check. There's plenty of room in the boot to stow your gear in the back, and a number of clever storage

areas to carry any extra items. The ix35 is designed to meet your active lifestyle. With space, comfort and versatility, you'll soon wonder how you ever managed without it.

12 HYUNDAL ix 35



# Efficient technologies WE'VE SPENT OUR ENERGY HELPING YOU SAVE YOURS

The ix35's efficient yet responsive engines help keep running costs down to a minimum, but there are even—the engine when you put your car in neutral and more clever innovations to help save fuel and reduce — lift off the clutch, cestarting it instantly when you emissions. Blue Drive technologies will keep CO<sub>2</sub> emissions and fuel consumption low – but not at the 👚 also a Tyre Pressure Monitoring System (TPMS) to expense of your enjoyment. All manual transmission — warn you when your tyres are not at the optimummodels are fitted with an eco drive indicator, which shows you the best time to change gear. Intelligent Stop and Go (ISG), which features on the Blue Drive enjoy driving the ix35 even further between refills

de-press the clutch, ready to move off. There's pressure for efficient driving. Thanks to cleve technologies and advanced engines, you can n

ix35



- 1 Anti-lock Brake System (ABS) with Electronic Brake-force Distribution (EBD) 4 Rear ISOfix child seat anchorage (outer rear seats)
- 2 Six airbags Front, front side and full length curtain
- 3 Active front head restraints

- 5 Hill-start Assist Control (HAC)

# We've thought about safety YOUR THOUGHTS CAN TURN TO THE ROAD INSTEAD

A little confidence goes a long way. Especially when it comes to the safety of your family and friends. So it's good to know the ix35 is well equipped to take care of you all. There's Downhill Brake Control (DBC) to keep your car in check on low speed steep descents, as well as Hill-start Assist Control (HAC), which will help you out when you're setting off. Once you're driving, you'll be able to take advantage of a range of active safety features. These include the

Electronic Stability Programme (ESP), which constantly monitors the car's behaviour and helps make sure it stays under your control, as well as Trailer Stability Assist (TSA) for even more security when towing. Anti-lock brakes give you more precision when you need it most, and of course, you can count on the highest levels of protection from the high tensile steel body shell, rear ISOfix child seat anchorage points, active front head restraints and six airbags. On Premium

and Premium Panorama models you'll also enjoy even better visibility on the open road, thanks to bi-xenon headlights. It all adds to the sense of reassurance you'll feel in an ix35, which is enhanced even further by the impressive five star EURO NCAP rating on every model. It means you can rest assured that you and your passengers are travelling with the ultimate protection. When it comes to safety and security, the ix35 gives you all the confidence you need.

18 HYUNDALix35



### MODEL DETAILS



The S model comes with stylish LED daytime running lights giving a real presence on the road. Air conditioning will keep you comfortable at all times. Once you've parked, follow-me-home headlights will guide you safely to your front door.

### S offers the following features as standard

- 16" alloy wheels
- Air conditioning
- Anti-lock Brakes (ABS) with Electronic Brake force Distribution (EBD)
- Body coloured door handles
- Body moulding
- Cloth seat trim
- Downhill Brake Control (DBC)
- Electric front and rear windows
- Electronic Stability Programme (ESP)

- Follow-me-home headlight function
- Front, front side and full length curtain airbags
- Glove compartment with cooling function
- Heated door mirrors
- Hill-start Assist Control (HAC)
- LED daytime running lights
- Rear ISOFIX child seat anchorage points (outer seats only)
- Rear spoiler with integral brake light





Heated door mirrors

Remote central locking with alarm

Stereo RDS Radio/CD Plauer

Trailer Stability Assist (TSA)

Ture Pressure Monitoring

USB and aux connections

System (TPMS)

with MP3/WMA compatibility



LED daytime running lights and LED positioning lights



SE + SE Nav As well as stylish 17" alloy wheels, the SE arrives with sophisticated black leather and cloth upholstery. Reaching your destination is easy in the SE Nav, thanks to touchscreen satellite navigation with full postcode recognition.

### SE offers the following features over S

- 17" alloy wheels
- Automatic dimming rear view mirror with compass
- Automatic headlights
- Bluetooth® connectivity with voice recognition
- Cruise control
- Driver's seat lumbar adjustment
- Dual zone climate control with humidity sensor and ioniser
- Electric folding door mirrors

- Front fog lights
- Heated front and rear seats (outer rear bases only)
- Leather and cloth seat trim (seat facings only)
- Leather steering wheel and gear knob
- LED rear combination lights
- · Rain sensing front windscreen wipers
- Rear parking sensors
- Roof rails

Steering wheel audio controls

SE Nav offers the following features over SE:

 7" touchscreen satellite navigation featuring full postcode recognition TMC, MapCare, reversing camera and premium 7 speaker sound system including sub woofer and shark fin antenna



Bluetooth® connectivity voice recognition



Climate control



Touchscreen satellite navigation

HYUNDAI ix35

### COLOURS & UPHOLSTERY



# Premium+ Panorama

Premium comes with an impressive set of 18" alloy wheels and leather seat trim, plus keyless entry with engine start/stop button so you can start your journey with the minimum of fuss. You'll get the very most out of the surrounding views thanks to a panorama sunroof on the Premium Panorama model.

Premium offers the following features over SE Nav

- 18" alloy wheels
- Bi-xenon headlights with headlight washers and auto levelling
- Chrome door handles and body coloured mirrors
- Keyless entry with engine start/stop button
- Leather seat trim (seat facings only)
- Privacy glass (rear side and tailgate)

Premium Panorama offers the following features over Premium

> • Panorama sunroof (electric tilt and slide front/fixed rear)



Keyless entry with engine start/stop button



Leather seat trim



Panorama sunroof



Creamy White - Solid



Cashmere - Pearl



Phantom Black - Pearl



S models available in Creamy White, Sleek Silver or Phantom Black.



Ice Blue - Metallic



Sleek Silver - Metallic Steel Grey - Metallic





Black cloth seat trim - S models



Black leather and cloth seat trim - SE and SE Nav models



Black leather seat trim - Premium and Premium Panorama models

25

# OPTIONAL EXTRAS Privacy glass (rear side and tailgate) and solar control glass (windscreen and front side) – Available on SE and SE Nav models

# Optional extras

Enhance your next adventure with a variety of optional extras. Select a panorama sunroof for better views of the great outdoors, choose privacy glass for a more private journey, and opt for the safety and comfort pack to make everything easier. As well as front parking sensors, supervision cluster and a high-line Tyre Pressure Monitoring System (TPMS), the pack also includes Flex Steer which lets you tailor your experience with three driving settings. In addition to normal mode, choose comfort mode for a practical journey around town, then switch to sport mode when you're ready to immerse yourself in the pure pleasure of driving.



Full size alloy spare wheel – Available on all models



Safety & Comfort Pack: Front parking sensors, supervision cluster, Flex Steer and high-line Tyre Pressure Monitoring System (TPMS) with individual wheel warning – Available on SE, SE Nav, Premium and Premium Panorama models




Panorama sunroof (electric tilt and side front/fixed rear) – Available on SE and SE Nav models

### ACCESSORIES













Lower grille and skid plate – front



1 Cross bars – aluminium

3 Wind deflector set 4 Side step set – sport 5 Lower grille - chrome

		:	•	:	PREMIUM			:	:	:	PREMIUM
	S	SE	SE NAV	PREMIUM	РАПОКАМА		5	SE	SE NAV	PREMIUM	РАПОRАМА
ENGINE AND TRANSMISSION						Leather Steering Wheel	-	•	•	•	•
1.6 GDi – 6 Speed Manual Transmission 2WD	•	•	•	-	-	Luggage Hooks	•	•	•	•	•
1.6 GDi Blue Drive –	•		•	_	_	Luggage Net	-	•	•	•	•
6 Speed Manual Transmission 2WD		Ů			Rear Centre Armrest		•	•	•	•	•
1.7 CRDi – 6 Speed Manual Transmission 2WD	•	•	•	•	•	SEATING					
2.0 CRDi – 6 Speed Manual Transmission 4WD	-	•	•	•	•	Adjustable & Active Head Restraints	•	•	•	•	•
2.0 CRDi – 6 Speed Automatic Transmission 4WD	-	•	•	•	•	Cloth Seat Trim	•	-	-	-	-
EXTERIOR						Driver's Seat Height Adjustment	•	•	•	•	•
16" Alloy Wheels	•	-	-	-	-	Driver's Seat Lumbar Adjustment	-	•	•	•	•
17" Alloy Wheels	-	•	•	-	-	Heated Front and Rear Seats	_				•
18" Alloy Wheels	-	-	-	•	•	(outer rear seat bases only)	-	•	•	•	•
Body Coloured Door Handles and Mirrors	•	•	•	-	-	Leather and Cloth Seat Trim (seat facings only)	-	•	•	-	-
Body Coloured Bumpers	•	•	•	•	•	Leather Seat Trim (seat facings only)	-	-	-	•	•
Body Moulding	•	•	•	•	•	Split Folding Rear Seats (60/40)	•	•	•	•	•
Chrome Door Handles and Body Coloured Mirrors	-	-	-	•	•	VENTILATION & VISIBILITY					
Chrome Radiator Grille Surround	•	•	•	•	•	Adjustable Intermittent Front Windscreen Wipers	•	•	•	•	•
Metallic / Pearl Paint	0	0	0	0	0	Air Conditioning	•	-	-	-	-
Rear Spoiler with Integral Brake Light	•	•	•	•	•	Automatic Dimming Rear View Mirror with Compass	-	•	•	•	•
Roof Rails	-	•	•	•	•	Automatic Headlights	-	•	•	•	•
Solid Paint	•	•	•	•	•	Bi–Xenon Headlights with Headlight Washers					
INTERIOR						and Auto Levelling	-	-	-	•	•
Chrome Effect Fascia Inserts	-	•	•	•	•	Dual Zone Climate Control with Humidity					
Front Centre Armrest with Storage Compartment	•	•	•	•	•	Sensor and Ioniser	-	•	•	•	•
Leather Gear Knob	-	•	•	•	•	Front Fog Lights	-	•	•	•	•

	S	SE	SE NAV	PREMIUM	PREMIUM PAПORAMA		S	SE	SE NAV	PREMIUM	PREMIUM PANORAMA
Front Windscreen Wiper De-icer	-	•	•	•	•	Heated Door Mirrors	•	•	•	•	•
Headlight Leveling Device	•	•	•	-	-	Height and Reach Adjustable Steering Column	•	•	•	•	•
LED Daytime Running Lights	•	•	•	•	•	Keyless Entry with Engine Start/Stop Button	-	-	-	•	•
LED Positioning Lights	•	•	•	•	•	One Touch Down Driver's Window Control	•	•	•	•	•
LED Rear Combination Lights	-	•	•	•	•	Retractable Load Cover	•	•	•	•	•
Panorama Sunroof (electric tilt and	_	0	0	_	•	Sunglasses Holder	•	•	•	•	•
slide front/fixed rear)						Tyre Mobility Kit with Centre Luggage Tray	•	•	•	•	•
Privacy Glass (rear side and tailgate) Solar	_	0	0			TECHNOLOGY & ENTERTAINMENT					
Control Glass (windscreen and front side)					-	6 Speakers	•	•	-	-	-
Rain Sensing Front Windscreen Wipers	-	•	•	•	•	7" Touchscreen Satellite Navigation featuring Full Postcode Recognition, TMC, MapCare, Reversing		_			
Windscreen Shade Band	•	•	•	•	•	Camera and Premium 7 Speaker Sound System including Sub Woofer and Shark Fin Antenna			•	·	•
CONVENIENCE						Alternator Management System (AMS)	•	•	•	•	•
12V Power Outlets	•	•	•	•	•	Bluetooth® Connectivity with Voice Recognition*	-	•	•	•	•
Door Mirrors with Integral Indicators	-	•	•	•	•	Cruise Control	-	•	•	•	•
Driver and Passenger Sun Visor Vanity Mirrors	•	•	•	•	•	Eco Drive Indicator (manual transmission only)	•	•	•	•	•
Electric Folding Door Mirrors	-	•	•	•	•	Rear Parking Sensors	-	•	•	•	•
Electric Front and Rear Windows	•	•	•	•	•	Safety & Comfort Pack: Front Parking Sensors,			_		_
Follow-me-home Headlight Function	•	•	•	•	•	Supervision Cluster, Flex Steer, Hi–Line TPMS with Individual Wheel Warning	-	0	0	0	0
Front and Rear Cup Holders	•	•	•	•	•	Steering Wheel Audio Controls	-	•	•	•	•
Front and Second Row Door Pockets	•	•	•	•	•	Stereo RDS Radio/CD Player with					
Front and Second Row Map Reading Lights	•	•	•	•	•	MP3/WMA Compatibility	•	•	•	•	•
Front Seat Back Pockets	•	•	•	•	•	Torque on Demand 4WD System (4WD models only)	-	•	•	•	•
Full Size Alloy Spare Wheel	0	0	0	0	0	Trip Computer	•	•	•	•	•
Glove Compartment with Cooling Function	•	•	•	•	•	USB and Aux Connections	•	•	•	•	•

30 HYUNDALix35

	S	SE	SE NAV	PREMIUM	PREMIUM PANORAMA
Rear ISOfix Child Seat Anchorage Points (outer seats only)	•		•		•
Remote Central Locking with Alarm	•	•	•	•	•
Seatbelt Pre-tensioners	•	•	•	•	•
Seatbelt Anchor Pre-tensioners	•	•	•	•	•
Side and Curtain Airbag	•	•	•	•	•
Side Impact Bars	•	•	•	•	•
Speed Sensitive Automatic Door Locking (dealer setup required)	•		•	•	•
Traction Control	•	•	•		•
Trailer Stability Assist (TSA)	•	•	•	•	•
Tyre Pressure Monitoring System (TPMS)	•	•	•	•	•
Vehicle Stability Management (VSM)	•	•	•	•	•
WARRANTY <sup>†</sup>					
<ul><li>5 Year Unlimited Mileage Warranty</li><li>5 Year Roadside Assistance</li><li>5 Year Annual Vehicle Health Checks</li></ul>	•	•	•	•	•
10 Years' Anti-Perforation Warranty	•		•		•

	<b>1.6 GDi</b> 6 Speed Manual 2WD	<b>1.7 CRDi</b> 6 Speed Manual 2WD	<b>2.0 CRDi</b> 6 Speed Manual 4WD	<b>2.0 CRDi</b> 6 Speed Auto 4WD					
ENGINE									
Euro status	Euro V	Euro V	Euro V	Euro V					
Туре	4 cylinder DOHC – 16 valve	4 cylinder DOHC – 16 valve	4 cylinder DOHC – 16 valve	4 cylinder DOHC – 16 valve					
Displacement (cc)	1,591	1,685	1,995	1,995					
Bore & stroke (mm)	77 x 85.44	77.2 x 90	84 x 90	84 x 90					
Compression ratio	11:1	17:1	16.5:1	16.5:1					
Max power (kW/BHP)	99/133 @ 6300 rpm	85/114 @ 4000 rpm	100/134 @ 4000 rpm	100/134 @ 4000 rpm					
Torque (Nm/lbs ft)	165/122 @ 4850 rpm	260/192 @ 1250-2750 rpm	320/236 @ 1800-2500 rpm	320/236 @ 1800-2500 rpm					
0-62mph (seconds)	11.1	12.4	11.3	12.1					
Top speed (mph)	111	108	112	113					
SUSPENSION									
Front	MacPherson strut type with coil spring								
Rear		Multi link type with a	nti-roll stabiliser bar						
STEERING									
System		Electronic power assisted	d rack and pinion steering						
Steering wheel lock to lock turns		2.9	96						
BRAKES									
System		Dual diagonal split circuit, power as	ssisted with Anti-lock Brakes (ABS)						
Front		Ventilated discs,	, floating caliper						
Rear		Solid discs, fl	oating caliper						
TYRES									
S	215/70 R16	215/70 R16	-	-					
SE	225/60 R17	225/60 R17	225/60 R17	225/60 R17					
SE NAV	225/60 R17	225/60 R17	225/60 R17	225/60 R17					
PREMIUM	-	225/55 R18	225/55 R18	225/55 R18					
PREMIUM PANORAMA	-	225/55 R18	225/55 R18	225/55 R18					

Standard O Optional at extra cost

<sup>\*</sup> Please contact your dealer for the latest list of compatible phones.

<sup>† 5</sup> Year Unlimited Mileage Warranty full terms and exclusions apply.
Please see www.hyundai.co.uk or ask your local dealer for full terms and exclusions.

	<b>1.6 GDi</b> 6 Speed Manual 2WD	1.7 CRDi 6 Speed Manual 2WD	<b>2.0 CRDi</b> 6 Speed Manual 4WD	<b>2.0 CRDi</b> 6 Speed Auto 4WD				
WHEELS								
S	6.5J x 16	6.5J x 16	-	-				
SE	6.5J x 17	6.5J x 17	6.5J x 17	6.5J x 17				
SE NAV	6.5J x 17	6.5J x 17	6.5J x 17	6.5J x 17				
PREMIUM	-	6.5J x 18	6.5J x 18	6.5J x 18				
PREMIUM PANORAMA	-	6.5J x 18	6.5J x 18	6.5J x 18				
DIMENSIONS								
Overall length (mm)		4,	410					
Overall width (mm)	1,820							
Overall height (mm)	S 1,655 SE & SE NAV 1,665	S 1,655 - SE, SE NAV, PREMIUM & PREMIUM PANORAMA 1,665	SE, SE NAV, PREMIUM & PREMIUM PANORAMA 1,665	SE, SE NAV, PREMIUM & PREMIUM PANORAMA 1,665				
Wheelbase (mm)		2,	640					
Track – Front (mm)	S 1,591 SE & SE NAV 1,585	S 1,591 - SE, SE NAV, PREMIUM & PREMIUM PANORAMA 1,585	SE, SE NAV, PREMIUM & PREMIUM PANORAMA 1,585	SE, SE NAV, PREMIUM & PREMIUM PANORAMA 1,585				
Track - Rear (mm)	S 1,592 SE & SE NAV 1,586	S 1,592 - SE, SE NAV, PREMIUM & PREMIUM PANORAMA 1,586	SE, SE NAV, PREMIUM & PREMIUM PANORAMA 1,586	SE, SE NAV, PREMIUM & PREMIUM PANORAMA 1,586				
Turning circle (metres)		5	5.3					
WEIGHTS & CAPACITIES								
Luggage capacity SAE (litres) – Seats up		5	91					
Luggage capacity SAE (litres) – Seats down		1,	436					
Kerb weight (kg)	1,427	1,537	1,679	1,712				
Gross vehicle weight (kg)	1,830	1,940	2,140	2,140				
Max tow weight (kg) – Braked*	1,200	1,200	2,000	1,600				
Max tow weight (kg) – Unbraked		7	50					
Noseweight (kg)	50	50	80	80				
Max roof weight (kg)		1	00					
Fuel tank capacity (litres)			58					

		<b>GDi</b> lanual 2WD	<b>1.7 CRDi</b> 6 Speed Manual 2WD	<b>2.0 CRDi</b> 6 Speed Manual 4WD	<b>2.0 CRDi</b> 6 Speed Auto 4WD				
OFF ROAD ABILITY - 4WD MODE	LS ONLY								
Approach angle		-	-	24.2°	24.2°				
Departure angle		-	-	26.9°	26.9°				
Ramp over brake angle		-	-	17.0°	17.0°				
Minimum ground clearance (mm)		-	-	170	170				
FUEL CONSUMPTION & EMISSIONS - S / SE / SE NAV									
	STANDARD	BLUE DRIVE	SE & SE NAV ONLY						
Urban mpg (I/100km)†	34.4 (8.2)	37.7 (7.5)	44.8 (6.3)	40.9 (6.9)	32.8 (8.6)				
Extra urban mpg (I/100km)†	47.1 (6.0)	48.7 (5.8)	58.9 (4.8)	60.1 (4.7)	48.7 (5.8)				
Combined mpg (I/100km) †	41.5 (6.8)	44.1 (6.4)	53.3 (5.3)	51.4 (5.5)	41.5 (6.8)				
CO₂ Emissions (g/km)†	158	149	139	145	179				
FUEL CONSUMPTION & EMISSION	NS - PREMIUM / PREI	MIUM PANORAMA							
	STANDARD	BLUE DRIVE							
Urban mpg (I/100km)†	-	-	42.8 (6.6)	39.8 (7.1)	32.5 (8.7)				
Extra urban mpg (I/100km)†	-	-	56.5 (5.0)	58.9 (4.8)	47.9 (5.9)				
Combined mpg (I/100km)†	-	-	50.4 (5.6)	49.6 (5.7)	40.4 (7.0)				
CO <sub>2</sub> Emissions (g/km) <sup>†</sup>	-	-	147	149	183				

- \* Applies to fully laden vehicle. For driver only weight please consult your Hyundai dealer.
  † The results given above do not express or imply any guarantee of fuel consumption of any model to which this brochure refers. The driver's style and road traffic conditions, as well as the extent to which the vehicle has been driven and the standard of maintenance, will affect its fuel consumption.
  † g/km or mg/km = grams or miligrams of emitted substance per kilometre travelled. CO<sub>2</sub> = Carbon Dioxide.

### ix35 DIMENSIONS



2,640 | 1,586 (1,592 on S) | 1,585 (1,591 on S) 4,410







Units: (millimetres)



### MOTABILITY

The Motability plan will enable some of you to purchase a Hyundai at a preferential rate. If you receive the Higher Rate Mobility Component of the Disability Living Allowance, you're entitled to access this excellent scheme. In recognition of your requirements. many Hyundai models can be ordered on the 3 year Contract Hire Scheme. You'll benefit from advantageous features like power steering, heightadiustable driver's seat and automatic gearbox, which all come as standard. Most of our Dealers are Motability Accredited, so just contact them and they'll be happy to help. If you'd like to read about the scheme in more depth. simply visit www.motability.co.uk



### HYUNDAI MOTOR FINANCE

To help you drive your ideal Hyundai, we've put together some comprehensive Hyundai Motor Finance\* products. The way they work is simple. There are a range of products available and we can offer finance between 1 and 5 years. To find out more just contact your local dealer, they'll have all the details you need. You may be able to reduce your set monthly payments by deferring part of the cost to the end of your agreement with us. It's one way you can take advantage of our finance plans.

\* Finance subject to status. Terms and conditions apply.

Applicants must be 18 or over. Guarantees/Indemnities may be required.

Santander Consumer UK plc trading as Hyundai Capital Uk Ltd. Registered office: 3 Princess Way, Redhill, Surrey, RH1 1SR Registered in England number 2248870



### MYHYUNDAI

MyHyundai is a complimentary and exclusive owners' club with a variety of unique benefits that'll make your ownership experience even more enjoyable. As well as amazing offers that range from incredible getaways to indulgent gifts, you'll also be able to set your own alerts and preferences, while storing all your car's details in one, easily-accessible place.



### PIONEERING PEACE OF MIND

From the production line to the showroom and beyond, the passion and belief we have in the quality of our products means we can offer an aftercare package to match. In 2002 we were the first car manufacturer to introduce a 5 Year Unlimited Mileage Warranty\*, allowing you to enjoy complete peace of mind however far you travel. When you consider it's also supported by 5 Year Roadside Assistance and 5 Year Annual Vehicle Health Checks, you can enjoy your Hyundai with total reassurance, confident we've got everything covered.



### 5 Year Unlimited Mileage Warranty

A manufacturer backed, unlimited mileage, 5 Year Warranty\* protects your Hyundai against manufacturing defects\*\* and is fully transferable to the next owner.

### 5 Year Roadside Assistance

24 hour roadside assistance should you ever need it, anywhere in the UK or Channel Islands.

### 5 Year Annual Vehicle Health Checks

A free, expert visual inspection by your Hyundai dealer on key areas of your car, to help sort any problems and ensure trouble–free motoring.



### ADDITIONAL AFTERCARE

A 10 year Anti-perforation warranty against perforation of the bodywork, from the inside of the panel outwards.

- 5 Year Unlimited Mileage Warranty full terms and exclusions apply. Please see www.hyundai.co.uk or ask your local dealer for full terms and exclusions.
- \*\* Vehicles used for taxi or private hire are covered by a 5 year, 100,000 mile warranty. Cover excludes fair wear and tear.

HYUNDAI ix 35

## YOUR HYUNDAI JOURNEY STARTS HERE

We're committed to offering you the very best. That means, as well as delivering impressive cars, we'll also deliver helpful advice and service, every step of the way. Simply contact us on **0800 981 981** or visit our website at **www.hyundai.co.uk** 



Keep up to date with our news on our Facebook page at www.facebook.com/hyundaiuk



You Tube View our latest videos at www.youtube.com/user/hyundaimotoruk

Your local dealer will be happy to give you more information or arrange a test drive.




Specifications shown in this brochure are based upon the latest available information at the time of printing. The colours and finishes reproduced in this brochure are subject to the limitations of the printing process and may vary from the actual colour and paint finish.

In line with our policy of continual product improvement Hyundai Motor UK Ltd reserves the right to make changes at any time, without notice, to prices, colours, material, design, shape, specifications and models, and to discontinue items. For the latest details, please consult your Hyundai dealer



This brochure is printed on FSC® (Forestry Stewardship Council) certified paper which has been produced at a mill and printed by a printer that has been certified to the ISO 14001 environmental standard using vegetable oil based inks and aqueous based coatings. It can be disposed of by recycling, incineration for recovery or is biodegradable.







Higundai Motor Lik Ltd 728 London Road High Wycombe, Bucks HP11 1HE T: 01494 428600 F: 01494 428699 www.hyundai.co.uk

# ix35 Price Guide & Model Details

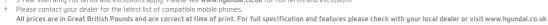


# ix35 Price Guide

	FUEL TYPE	CO₂ EMISSIONS G/KM	INSURANCE GROUP (1-50)	VED BAND	BASIC RETAIL PRICE	VAT	RETAIL PRICE	RECOMMENDED ON THE ROAD PRICE	P11D VALUE	BIK TAX %
S	· race rive	. 37101	. (1 30)	VES SAME		• • • • • • • • • • • • • • • • • • • •	TE THE THEE	· · · · · · · · ·	THIS WALGE	Bill 1707 70
1.6 GDi 2WD	Р	158	18	G	13,492.50	2,698.50	16,191.00	17,000.00	16,765.00	24
1.6 GDi Blue Drive 2WD	Р	149	18	F	13,671.67	2,734.33	16,406.00	17,180.00	16,980.00	22
1.7 CRDi 2WD	D	139	16	Е	14,784.17	2,956.83	17,741.00	18,500.00	18,315.00	23
SE										
1.6 GDi 2WD	Р	158	18	G	14,825.83	2,965.17	17,791.00	18,600.00	18,365.00	24
1.6 GDi Blue Drive 2WD	Р	149	18	F	15,005.00	3,001.00	18,006.00	18,780.00	18,580.00	22
1.7 CRDi 2WD	D	139	16	Е	16,117.50	3,223.50	19,341.00	20,100.00	19,915.00	23
2.0 CRDi 4WD	D	145	21	F	18,521.67	3,704.33	22,226.00	23,000.00	22,800.00	25
2.0 CRDi 4WD auto	D	179	21	I	19,575.83	3,915.17	23,491.00	24,465.00	24,065.00	31
SE Nav										
1.6 GDi 2WD	Р	158	18	G	15,700.83	3,140.17	18,841.00	19,650.00	19,415.00	24
1.6 GDi Blue Drive 2WD	Р	149	18	F	15,850.83	3,170.17	19,021.00	19,795.00	19.595.00	22
1.7 CRDi 2WD	D	139	17	Е	16,992.50	3,398.50	20,391.00	21,150.00	20,965.00	23
2.0 CRDi 4WD	D	145	21	F	19,396.67	3,879.33	23,276.00	24,050.00	23,850.00	25
2.0 CRDi 4WD auto	D	179	21	I	20,450.83	4,090.17	24,541.00	25,515.00	25,115.00	31
Premium										
1.7 CRDi 2WD	D	147	17	F	18,396.67	3,679.33	22,076.00	22,850.00	22,650.00	25
2.0 CRDi 4WD	D	149	21	F	20,813.33	4,162.67	24,976.00	25,750.00	25,550.00	25
2.0 CRDi 4WD auto	D	183	21	I	21,867.50	4,373.50	26,241.00	27,215.00	26,815.00	32
Premium Panorama										
1.7 CRDi 2WD	D	147	17	F	19,063.33	3,812.67	22,876.00	23,650.00	23,450.00	25
2.0 CRDi 4WD	D	149	21	F	21,480.00	4,296.00	25,776.00	26,550.00	26,350.00	25
2.0 CRDi 4WD auto	D	183	21	ı	22,534.17	4,506.83	27,041.00	28,015.00	27,615.00	32

	BASIC RETAIL PRICE	VAT	RETAIL PRICE
Optional Extras			
Full Size Spare Wheel	83.33	16.67	100.00
Metallic / Pearl Paint	433.33	86.67	520.00
Fixed Price Service Plan* – Up to 30,000 miles over 3 years (1.6 petrol models)	332.50	66.50	399.00
Fixed Price Service Plan* – Up to 30,000 miles over 3 years (1.7 & 2.0 diesel models)	415.83	83.17	499.00
Fixed Price Service Plan* – Up to 50,000 miles over 5 years (1.6 petrol models)	582.50	116.50	699.00
Fixed Price Service Plan* – Up to 50,000 miles over 5 years (1.7 & 2.0 diesel models)	665.83	133.17	799.00

<sup>† 5</sup> Year Warranty full terms and exclusions apply. Please see www.hyundai.co.uk for full terms and exclusions





<sup>\*</sup> For full service package details and terms and conditions, please speak to your local dealer or visit www.hyundai.co.uk.

# ix35 Model Details

### S offers the following features as standard:

- 16" Alloy Wheels
- Active Front Head Restraints
- Air Conditioning
- Anti-lock Brakes (ABS) with Electronic Brake force Distribution (EBD)
- Body Coloured Door Handles
- Body Moulding
- Cloth Seat Trim
- Downhill Brake Control (DBC)
- · Electric Front and Rear Windows

- Electronic Stability Programme (ESP)
- Follow-me-home Headlight Function
- Front, Front Side and Full Length Curtain Airbags
- Glove Compartment with Cooling Function
- · Heated Door Mirrors
- Hill start Assist Control (HAC)
- · LED Daytime Running Lights
- LED Positioning Lights
- Rear ISOFIX Child Seat Anchorage Points (outer seats only)
- Rear Spoiler with Integral Brake Light

- Remote Central Locking with Alarm
- Stereo RDS Radio/CD Player with MP3/WMA Compatibility
- Trailer Stabilitu Assist (TSA)
- Trip Computer
- Tyre Mobility Kit
- Tyre Pressure Monitoring System (TPMS) Low Line
- USB and Aux Connections
- 5 Year Unlimited Mileage Warrantu<sup>†</sup>
- 10 Years' Anti-perforation Warrantu

### SE offers the following features over S:

- 17" Alloy Wheels
- Automatic Dimming Rear View Mirror with Compass
- Automatic Headlights
- Bluetooth® Connectivity with Voice Recognition†
- Cloth and Artificial Leather (seat facings only)
- Cruise Control
- Driver's Seat Lumbar Adjustment
- Dual Zone Climate Control with Humidity Sensor and Ioniser
- · Electric Folding Door Mirrors

- Front Fog Lights
- Heated Front and Rear Seats (outer rear bases only)
- Leather Steering Wheel and Gear Knob
- LED Rear Combination Lights
- Rain Sensing Front Windscreen Wipers
- Rear Parking Sensors
- Roof Rails
- Steering Wheel Audio Controls

# SE Nav

### SE Nav offers the following features over SE:

• 7" Touchscreen Satellite Navigation featuring: Full Postcode Recognition, TMC, MapCare, Reversing Camera and Premium 7 speaker Sound System including Sub Woofer and Shark Fin Antenna

# Premium

### Premium offers the following features over SE Nav:

- 18" Alloy Wheels
- Bi-Xenon Headlights with Headlight Washers and Auto Levelling
- Chrome Door Handles and Body Coloured Mirrors
- Keyless Entry with Engine Start/Stop Button
- Leather Seat Trim (seat facings only)
- Privacy Glass (rear side and tailgate)

# Premium Panorama

### Premium Panorama offers the following features over Premium:

Panorama Sunroof (electric tilt and slide front/fixed rear)